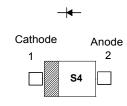


SD103AWS...SD103CWS

Features

Low Forward Voltage

Marking Code: **S4**



SOD-323

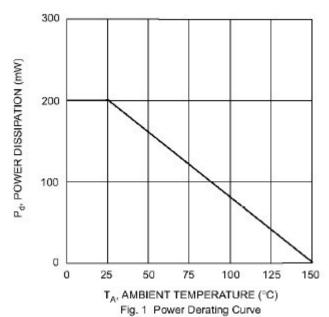
Absolute Maximum Ratings ($T_a = 25$ °C)

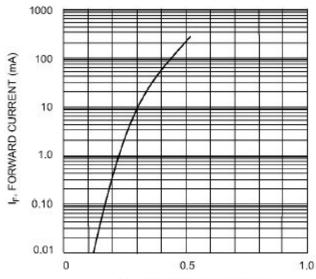
Parameter		Symbol	Value	Unit
Peak Repetitive Reverse Voltage	SD103AWS SD103BWS SD103CWS	V_{RRM}	40 30 20	V
Reverse Voltage	SD103AWS SD103BWS SD103CWS	V_R	40 30 20	V
Average Forward Rectified Current		$I_{F(AV)}$	350	mA
Non-Repetitive Peak Forward Surge Current at t = 1 s		I _{FSM}	2	А
Power Dissipation		P_{tot}	200	mW
Operating and Storage Temperature Range		T_j , T_{stg}	- 65 to + 125	°C

Characteristics at $T_a = 25$ °C

Parameter		Symbol	Min.	Тур.	Max.	Unit
Reverse Breakdown Voltage						
at I _R = 10 μA	SD103AWS	$V_{(BR)R}$	40	-	-	V
	SD103BWS		30	-	-	V
	SD103CWS		20	-	-	
Reverse Leakage Current		_				
at V _R = 30 V	SD103AWS	I _R	-	-	5	μA
at V _R = 20 V	SD103BWS		-	-	5	μΛ
at V _R = 10 V	SD103CWS		-	-	5	
Forward Voltage						
at I _F = 20 mA		V_{F}	-	-	0.37	V
at I _F = 200 mA			-	-	0.6	
Total Capacitance at V _R = 0 V, f = 1 MHz		Ст	-	50	-	pF
at v _R - U v, i - i ivii iz						
Reverse Recovery Time at $I_F = I_R = 200 \text{ mA}$, $I_{rr} = 0.1 I_R$, $R_L = 100 \Omega$		t _{rr}	-	10	-	ns







V_F, FORWARD VOLTAGE (V) Fig. 2 Typical Forward Characteristics

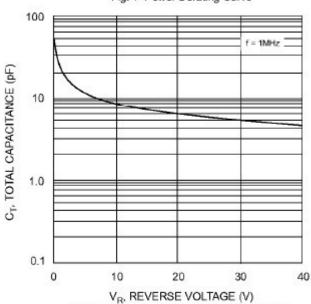


Fig. 3 Total Capacitance vs Reverse Voltage



PACKAGE OUTLINE

Plastic surface mounted package; 2 leads

SOD-323

